

# PRODUCT DATA SHEET

# Sikaplan® WP Trumpet Flange

Preformed sealing element for anchor penetrations

# **DESCRIPTION**

Sikaplan® WP Trumpet Flange is a preformed PVC-p flange element with round base plate and pipe.

# **USES**

The Product is used as a:

- Sealing element for anchor and rebar penetrations through PVC membrane systems
- Injection flange for PVC membrane systems

# **CHARACTERISTICS / ADVANTAGES**

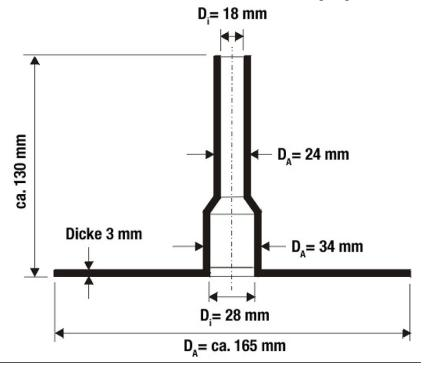
- Compatible to all Sikaplan® WP membranes with a base of PVC-p by heat welding
- Flexible and versatile
- For various anchor and rebar diameters
- Easy and quick application

# **PRODUCT INFORMATION**

Chemical Base	PVC-p
Packaging	40 pcs / cardboard box
Shelf Life	5 years shelf life from date of production.
Storage Conditions	The Product must be stored in original unopened and undamaged packaging in dry conditions.
Appearance / Colour	Trumpet-like preformed element with black colour



Product Data Sheet Sikaplan® WP Trumpet Flange November 2023, Version 06.01 020720805000000002 The dimensions of the Product are shown in the following diagram:



Weight

~150 g per piece

# **TECHNICAL INFORMATION**

Ambient Maximum Temperature of Liquids

Service temperature

+35 °C

# SYSTEM INFORMATION

**System Structure** 

Ancillary products for usage as sealing element for anchor penetrations:

- Sikaflex®-11 FC+
- Jubilee clips to seal penetration

Ancillary products for usage as injection flange:

- Hose nipple on base of metal or plastic, to be inserted into trumpet flange
- Metal clamping ring to seal hose nipple
- Injection hose, or metal pipe with inner winding

# APPLICATION INFORMATION

**Ambient Air Temperature** 

Minimum

+5 °C

#### **BASIS OF PRODUCT DATA**

All technical data stated in this Product Data Sheet are based on laboratory tests. Actual measured data may vary due to circumstances beyond our control.

# **ECOLOGY, HEALTH AND SAFETY**

This product is an article as defined in article 3 of regulation (EC) No 1907/2006 (REACH). It contains no substances which are intended to be released from the article under normal or reasonably foreseeable conditions of use. A safety data sheet following article 31 of the same regulation is not needed to bring the

product to the market, to transport or to use it. For safe use follow the instructions given in the product data sheet. Based on our current knowledge, this product does not contain SVHC (substances of very high concern) as listed in Annex XIV of the REACH regulation or on the candidate list published by the European Chemicals Agency in concentrations above 0,1 % (w/w).

# **APPLICATION INSTRUCTIONS**

#### **APPLICATION**

**IMPORTANT** 

**Product Data Sheet** 


**Sikaplan® WP Trumpet Flange**November 2023, Version 06.01
020720805000000002



#### Application by trained personnel

The application of this Product must only be carried out by an applicator that is trained or approved by Sika. The applicator must also be experienced in this type of application.

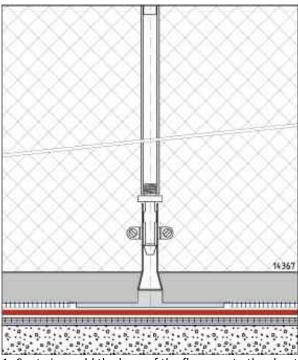
FOR USAGE AS SEALING ELEMENT FOR ANCHOR PENETRATIONS



Preconditions

Sikaplan® sheet membrane is installed according to the valid Method Statement and standard detail drawings for basement and tunnel waterproofing. Installed Sikaplan® sheet membrane must be dry and clean.

- 1. Cut a hole into the waterproofing membrane at rock bolt area.
- 2. Clean the area to be welded which must be free from any dust, oil, grease or contaminate.
- 3. Place and fully weld the Sika trumpet flange to the waterproofing membrane.
- 4. Tightly close the trumpet shaft around the rock anchor using Sikaflex®-11 FC+ sealant and jubilee clips. FOR USAGE AS INJECTION FLANGE



- 1. Spotwise weld the base of the flange onto the sheet membrane using a heat welding tool.
- 2. Fix the hose nipples into the pipe by clamping with a jubilee clip.
- 3. Connect the fixed hose nipples to the injection pipe. Note Ensure that the injection pipe is fixed securely.

#### LOCAL RESTRICTIONS

Please note that as a result of specific local regulations the performance of this product may vary from country to country. Please consult the local Product Data Sheet for the exact description of the application fields.



#### **LEGAL NOTES**

The information, and, in particular, the recommendations relating to the application and end-use of Sika products, are given in good faith based on Sika's current knowledge and experience of the products when properly stored, handled and applied under normal conditions in accordance with Sika's recommendations. In practice, the differences in materials, substrates and actual site conditions are such that no warranty in respect of merchantability or of fitness for a particular purpose, nor any liability arising out of any legal relationship whatsoever, can be inferred either from this information, or from any written recommendations, or from any other advice offered. The user of the product must test the product's suitability for the intended application and purpose. Sika reserves the right to change the properties of its products. The proprietary rights of third parties must be observed. All orders are accepted subject to our current terms of sale and delivery. Users must always refer to the most recent issue of the local Product Data Sheet for the product concerned, copies of which will be supplied on request. It may be necessary to adapt the above disclaimer to specific local laws and regulations. Any changes to this disclaimer may only be implemented with permission of Sika® Corporate Legal in Baar.

#### SIKA HONGKONG LTD.

Rm.1507-12, Blk A, New Trade Plaza, 6 On Ping Street, Shatin, N.T., H.K. Phone: +852 26868108 Fax: +852 26453671 Mail: marketing@hk.sika.com Website: www.sika.com.hk





Product Data Sheet Sikaplan® WP Trumpet Flange November 2023, Version 06.01 020720805000000002 SikaplanWPTrumpetFlange-en-HK-(11-2023)-6-1.pdf

